

Articulated Boom Lifts CE, UKCA

Genie® Z®-62/40 & Z-62/40 TraX™

Specifications

odels Z-62/40 & Z-62/40 Tra		
Measurements	US	Metric
Working height max. ⁽¹⁾	67 ft 11 in	20.87 m
Working height max. (TraX) ⁽¹⁾	68 ft 1 in	20.92 m
Platform height max.	61 ft 11 in	18.87 m
Platform height max. (TraX)	62 ft 1 in	18.92 m
Horizontal reach max.	40 ft 9 in	12.42 m
Below ground reach	8 ft 1 in	2.46 m
Up and over clearance max.	25 ft 7 in	7.8 m
Platform length (8 ft/6 ft)	3 ft/2 ft 6	0.91 m/0.76 m
B Platform width (8 ft/6 ft)	8 ft/6 ft	2.44 m/1.83 m
• Height - stowed (tires)	8ft 4in	2.54 m
Height - stowed (TraX)	8 ft 11 in	2.72 m
• Height storage/transport height (jib tucked under - Tires/TraX)	9ft 6in/9ft 5in	2.90 m/2.87 m
Length - stowed (tires)	24 ft 10 in	7.57 m
■ Length - stowed (TraX)	32 ft	9.75 m
Length - storage/transport (jib tucked under - Tires/TraX)	24 ft 5 in/25 ft 5 in	7.44 m/7.75 m
(3) Width	8ft 2in	2.49 m
Width (TraX)	8 ft 1.6 in	2.48 m
• Wheelbase	8ft 2in	2.49 m
G Ground clearance - center (tires)	1 ft 3 in	0.38 m
G Ground clearance - center (TraX)	1 ft 6.6 in	0.47 m

Productivity

. roudourney						
Lift capacity max unrestricted	500 lb	227 kg				
Platform rotation	160	0				
Jib length	5 ft	1.52 m				
Vertical jib rotation	135	135°				
Turntable rotation	360°					
Turntable tailswing	zer	zero				
Drive speed - stowed (tires)(2)	3.0 mph	4.8 km/h				
Drive speed - stowed (TraX)	2.3 mph	3.7 km/h				
Drive speed - raised (tires)	0.70 mph	1.1 km/h				
Drive speed - raised (TraX)	0.70 mph	1.1 km/h				
Gradeability - stowed ⁽²⁾	30 %	45 %				
Tilt sensor activation (front to back/side to side)	4.5°/	4.5°/4.5°				
Turning radius - inside/outside (tires, 4WD)	4ft 5in/11ft 11in	1.30 m/3.60 m				
Turning radius - inside/outside (TraX)	8 ft 0.5 in/18 ft 5 in	2.45 m/5.60 m				
Tires (solid, non-marking)	355/55 D625					

Power

Power	Diesel		
Auxiliary power unit	12V DC		
Hydraulic tank capacity	35 gal	132L	
Fuel tank capacity	36 gal	136 L	

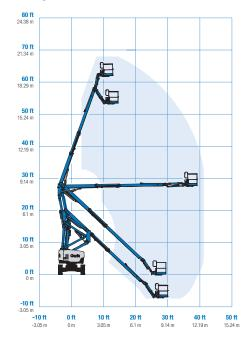
Weight(3) and Floor Loading(4)

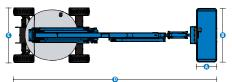
22,160 lb	10,052 kg
22,665 lb	10,281 kg
26,933 lb	12,217 kg
70 psi	483 kPa
12.5 psi	86 kPa
265 psf	12.71 kPa
265 psf	12.71 kPa
	22,665 lb 26,933 lb 70 psi 12.5 psi 265 psf

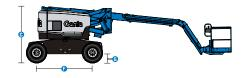
Sound and Vibration Levels

Sound Pressure level (ground workstation)	86 dB	A		
Sound Pressure level (platform workstation)	75 dBA			
Vibrations	8ft 2in/s ²	2.5 m/s ²		

Range of motion Z-62/40 & Z-62/40 TraX









Articulated Boom Lifts CE, UKCA

Genie® Z®-62/40 & Z-62/40 TraX™

SKU: Standard Model

• **Z6200001CV0006:** Z-62/40, 110V, 4WD

• **Z6200001CV0007:** Z-62/40, 220V, 4WD

• **Z6200001CV0008:** Z-62/40, Stage IIIA, 220V, 4WD

* Build to Order

Option

SKU: Standard Model

- Z6200001CV0005: Z-62/40, 110V, 3kW AC Generator, 4WD
- **Z6200001CV0024:** Z-62/40, 220V, 3kW AC Generator, 4WD
- **Z6200001AF0004:** Z-62/40 TraX 60 hp, Deutz Turbo Diesel

n availability	S	S+	Bt0	S	Standard	
•				S+	Standard +	
hp, 35.8 kW, Deutz D2011, Diesel, T4i/Stage IIIA			0	3±		
hp, 36 kW, Deutz TD2.2L, Turbo Diesel, Stage V	V	V	V	■ Bt0	Build to Orde	r
hp, 45 kW, Deutz TD2.2L, Turbo Diesel, Stage V (TraX only)	V	V	V	~	Standard Fea	tures
old weather package		0	0	0	Options	
esel air intake pre-cleaner			0		_	
esel catalytic scrubber muffler (T4i/Stage IIIA)			0			
igine gauge package	V	V	V			_
sitiva air shutdown system						Ĩ








Zero Tailswing

Rugged Terrainability



49 60 Col Die Dies Eng Positive air shutdown system Auto engine fault shutdown 6ft/1.83m dual-entry platform with side swing gate 8ft/2.44m tri-entry platform with side swing gate Power to platform, no RCBO Power to platform with RCBO Air line to platform Control box covers Lift Guard Full Mesh panels Lift Guard Half Mesh panels Light Package: drive and work lights Platform auxiliary top rail Platform level cutout 3kW AC Generator, 110V/50Hz 3kW AC Generator, 220V/50Hz 5ft/1.52m Jib AC Power cord to platform Alarm package: flashing beacons, descent, travel and tilt alarms Drive enable system Horn Lift Guard Contact Alarm Lift Tools Work Tray Platform load sense system Proportional controls Self-leveling platform Lift Connect Telematics Telematics-ready Lift Connect with Access Manager upgrade Eco32 biodegradable hydraulic oil Rough terrain, foam-filled tires Rough terrain, foam-filled, non-marking tires TraX track drive system 2 wheel steering 4 wheel steering Chassis tilt lift and drive function cut-out 2 speed wheel motors Active oscillating axle Chassis tilt drive function cut-out Dual parallelogram lift linkage Hour meter Hydraulic oil cooler

Positive air shutdown Stage V engines only Engine gauge package standard on Stage IIIA engine

